

# Lupus alpha Return (I)

For Marketing Purposes Only.

**Portfolio Management Team** 

**Alexander Raviol** 

The Team members have an average of 21 years of investment experience.

Mark Ritter

# Investment Strategy

Lupus alpha Return provides investors with a risk-controlled investment to participate in the return opportunities of the global equity markets. Active risk management aims to limit the maximum calendar year loss in the event of negative market performance to -10% [A]. This is achieved by using exchange-traded derivatives (futures, options). A liquid bond portfolio with a high credit rating serves as the underlying portfolio.

## Category / Style

Global Equity / Downside Protection 90% [A]

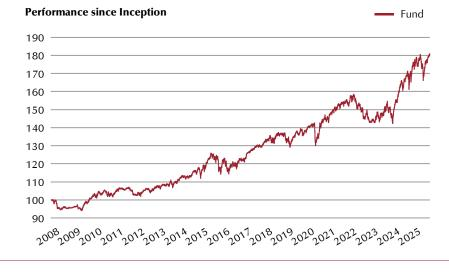
## **Key Facts**

Marvin Labod

Stephan Steiger

Class	ISIN / German se- curities code (WKN)	Total Fund Size	Management Fee [5]	Performance Fee [6]	SFDR [S]	Inception Date	Benchmark
1	DE000A0MS726 A0MS72	135.14 Mio EUR	currently 0.52%	none	8	10.10.2007	none

## **Performance & Key Statistics**



### Performance (gross) [1]

	Fund
Year to date	3.01%
1 year	6.35%
3 years	21.90%
5 years	26.01%
Since Inception p.a.	3.36%
Key Statistics [3]	

Volatility	5.29%
Sharpe Ratio	0.51
Max. Drawdown	-10.28%

## Highlights



Participation in equity with limited drawdowns





Implementation via liquid and listed instruments



High expertise of the team of 10+ specialists with many years of experience and track record since 2007



Asymmetric risk-return profile; consideration of ESG criteria

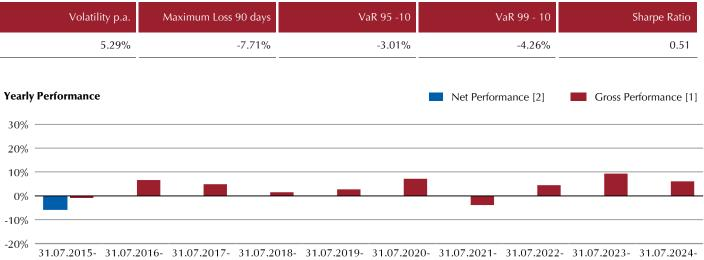
## (as of: 31.07.2025)

1

# Lupus alpha Return (I)

# Performance & Key Statistics in detail

### Key Statistics [3]



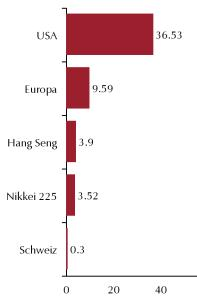
31.07.2016 31.07.2017 31.07.2018 31.07.2019 31.07.2020 31.07.2021 31.07.2022 31.07.2023 31.07.2024 31.07.2024 31.07.2026 31.07.2027 31.07.2024 31.07.2024 31.07.2026 31.07.2027 3

### monthly Performance in % (gross)

	Jan.	Feb.	Mar.	Apr.	May	Jun.	Jul.	Aug.	Sep.	Oct.	Nov.	Dec.	Year
2021	-0.15	0.68	1.21	0.75	0.44	0.55	-0.20	0.73	-1.27	1.43	-0.33	2.28	6.25
2022	-1.57	-2.14	0.46	-1.52	0.04	-3.50	1.73	-1.74	-1.50	0.47	0.79	-1.27	-9.43
2023	2.48	-0.71	1.62	-0.44	-0.12	2.91	2.22	-2.25	-2.57	-2.99	6.44	2.26	8.76
2024	1.08	3.30	2.35	-2.51	2.16	1.68	0.64	1.05	1.58	-0.76	2.59	-1.21	12.45
2025	1.71	0.13	-2.87	-0.57	2.37	1.52	0.77						

### **Portfolio Allocation**

## Equity Exposure (in %)



**Top-Holdings** 

Issuer	Rating [8]	Coupon	Maturity	% Fund
Muenchener Hypothekenbank eG	AAA	2.75%	24.09.2025	2.81%
Royal Bank of Canada	AAA	0.63%	10.09.2025	2.81%
DZ HYP AG	AAA	0.50%	13.11.2025	2.58%
Achmea Bank NV	AAA	0.50%	20.02.2026	2.57%
Raiffeisenlandesbank Niederoesterreich	AAA	2.00%	05.01.2026	2.51%
Landesbank Baden-Wuerttemberg	AAA	0.88%	15.09.2025	2.51%
UniCredit Bank Austria AG	AAA	0.63%	16.01.2026	2.43%
Sparebanken Vest Boligkreditt AS	AAA	0.01%	24.11.2025	2.28%
Caisse Francaise de Financement Local	AAA	0.50%	19.01.2026	2.28%
Nordea Kiinnitysluottopankki Oyj	AAA	2.63%	01.12.2025	2.22%

0 20 40 60 70

Total Equity Exposure: 53.85%

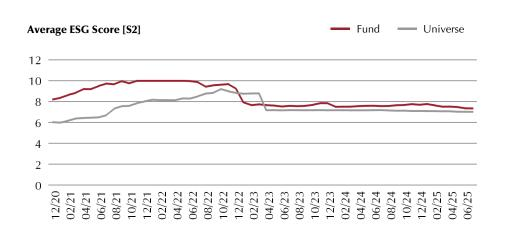
# Lupus alpha Return (I)

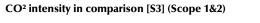
### Sustainability in detail

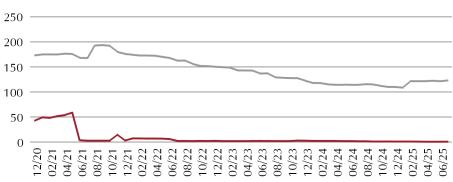




Further information about sustainability at Lupus alpha can be found with the QR code on the left.







### **ESG-Evaluation**

### Major Controversies [S4]

Violations of UN Global Compact [S5]

Fund

----- Universe

The fund is invested in 0 companies that are involved in very severe controversies.

The fund is invested in 0 companies that violate UN Global Compact principles.

### None

### Minimum exclusions (Selection) [S1]

The fund is not invested in companies that exceed the following revenue thresholds:

E 4	Production and distribution of cluster ammunition, anti- personnel mines and controversial weapons	✓ 0%		Power generation from thermal coal	✓ 10%
	Production and distribution of military goods	✓ 5%		Mining of thermal coal	✓ 5%
Ā	Production and distribution of nuclear power	✓ 10%	<u>[0]</u>	Mining and exploration of oil sands & oil shale	✓ 0%
	Products and services for the nuclear industry	✓ 10%		Production of tobacco	✓ 5%

None

(as of: 31.07.2025)

ર

(as of: 31.07.2025)

# Lupus alpha Return (I)

### **Fund Overview**

Share Class	1
ISIN- Number	DE000A0MS726
German securities code (WKN)	A0MS72
Bloomberg, Reuters RIC	LUPARTI GR / A0MS72X.DX
Inception Date	10.10.2007
Net Asset Value (in EUR)	143.29 EUR
Inception Date Share Class	10.10.2007
Fund Volume	135.14 Mio EUR
Volumen Share Class	117.45 Mio EUR
Distribution Policy [7]	Distribution
Last Distribution	22.11.2024: 2.01 EUR per share
Management Company	MONEGA Kapitalanlagegesellschaft mbH
Custodian	Kreissparkasse Köln
Legal Structure	UCITS
Domicile	Germany
End of fiscal year	31.08.
Price Publication:	www.fundinfo.com

### **Trade Information**

Minimum Investment	100,000 EUR
Cut-Off	10:30 am
NAV Calculation	daily
Forward Pricing	no
Valuta	-
Fragmantible	no
Max. Initial Charge [4]	up to 5%
Sales Approval	Germany, France


### Fees

Total Expense Ratio (TER)	0.62% p.a. as of: 31.08.2024
Management-Fee [5]	currently 0.52%
Performance-Fee [6]	none

#### Chances

- The fund benefits from allocating funds to well-performing stock markets. Ascents within those selected stock markets promise consistently improving annual returns with limited risk levels.
- The fund structure enables to dampen downturns and to limit potential losses. Maximum losses calculated on an annual basis amount to 10% of the previous years's closing price.

#### **Risk / Return Indicator [9]**



In addition to the general risks detailed in the Sales Prospectus, the volatility risk on the European stock market is of special importance.

The Lupus alpha Return Institutionelle Kunden fund is classified in category 3 because its unit price typically fluctuates rather minor and therefore both risks of loss and chances of gains can be correspondingly rather low.

For detailed information on opportunities and risks, please refer to the current Sales Prospectus.

### Risks

#### - Equity risk:

In the past, stocks displayed major price movements and therefore a risk of price declines.

- Interest rate risk:

Investing in fixed-rate securities comes along with the risk of changing market interest rates during the holding period.

- Capital market risk:

The development of prices and the market of financial products is dependent on the development of the capital markets, which are, in turn, influenced by the state of the global economy as well as economical and political environments in the respective countries.

Currency risks:

Fund assets can be denoted in another currency than the fund currency. If this currency depreciates relative to the fund currency, the fund value will decrease.

#### Counterparty default risk:

The fund's value might be reduced if a counterparty or issuer, with liabilities towards the fund, defaults.

### Liquidity risks:

The fund can invest into securities which are neither listed on a exchange nor in any similar market.

### - Risks from using derivatives:

The fund uses derivatives for both investment and hedging purposes. Elevated chances are accompanied by elevated loss risks.

#### - Target fund risks:

The fund invests in target fund structures in order to replicate specific markets, regions and themes. Individual target funds may underperform their respective markets.

# Lupus alpha Return (I)

### (as of: 31.07.2025)

### **Legal Notice**

- [1] Source: Lupus alpha; gross performance (BVI method): The gross performance considers all costs incurred at Fund level (e. g. management fee) and assumes reinvestment of any distributions. Costs incurred at customer level such as sales charge and securities account costs are not included. Unless otherwise specified, all indicated performance data show the gross performance. Please note: Past per-formance is not a reliable indicator for future performance.
- [2] Source: Lupus alpha; the net performance assumes a model calculation based on an invested amount of EUR 1,000, the maximum sales charge and a redemption charge (see master data). It does not include individual costs of the investor, such as a securities account fee. (To this effect, please refer to the price list of your securities account provider.) Please note: Past performance is not a reliable indicator for future performance.
- [3] Volatility: Volatility is the range of variation of a security price or index around its mean value over a fixed period of time. A security is regarded as volatile if its price fluctuates heavily. Maximum loss 90 days: The maximum loss specifies the maximum potential loss an investor had to take in a 90 day timeframe.
- VaR 95 10: Value at Risk defines the level of loss which will not be exceeded within 10 days with a probability of 95%.
  - VaR 99 10: Value at Risk defines the level of loss which will not be exceeded within 10 days with a probability of 99%.
- Sharpe Ratio: Sharpe Ratio is the excess return (Fund performance less money market rate) in relation to the range of variation (volatility) and shows the yield of the Fund per risk unit. The higher the Sharpe Ratio, the more yield has been generated in relation to the risk incurred.
- The maximum drawdown is the largest percentage drop in value in a given period of time. It measures the amount the fund falls from its highest point to its lowest point in the selected timeframe.
- [4] The initial sales charge is the difference between the sales price and the unit value. The sales charge varies depending on the type of the Fund and the distribution channel and usually covers advisory and distribution costs. The Distributor will demand the sales charge at its own discretion.
- [5] The management fee is the fee for managing the Fund and taken from the Fund's assets; it is paid to Lupus alpha for the management and administration of the Fund.
- [6] The performance fee is a performance-related remuneration depending on the performance or the achievement of specific objectives such as a better performance compared to a benchmark. The costs may also be levied if a pre-defined minimum performance has been achieved.
- [7] Distributing Funds do not reinvest the generated income, they pay out the income to the investor.
- [8] Internal Ratings
- [9] The presentation shows the summary risk indicator (SRI) of the Fund's Key Information Document (KID) and does not include all possible risks. Funds are subject to market-related price fluctuations which may result in losses up to the total loss of the invested capital. For additional risks and detailed information on the summary risk indicator, please refer to the current Key Information Document. You may retrieve the Key Information Document and the current Sales Prospectus from our website at www.lupusalpha.de.
- [S] The fund promotes environmental and/or social features but does not target sustainable investments. It is classified as a product in accordance with Article 8 of Regulation (EU) 2019/2088 on sustainability-related disclosure requirements in the financial services sector ("SFDR").
- [A] Avoidance of losses, preservation of capital or downside protection cannot be guaranteed at any time. If you buy within a year, there may be an increased risk.
- [51] For further information on the ESG methodology applied by the fund, please refer to the current prospectus, supplemented by the ESG-specific methodology of the fund on the company's homepage: www.lupusalpha.de.
- [S2] For the evaluation of ESG scores, we use the methodology set out by MSCI ESG (MSCI ESG Ratings: https://www.msci.com/esg-ratings). Listed KPIs are calculated based on portfolio-weighted averages. The information provided address the part of the investment universe or fund, for which respective information are available. The investment universe comprises the constituents of the indexes Euro Stoxx Large and S&P 100.
- [53] For the CO2 intensity, the CO2 emissions of each company (in metric tons) in the portfolio are set in relation to the company's sales (in USD million). The portfolio-weighted average of this ratio is then calculated. The data refer to the part of the universe or fund for which the corresponding data are available. The universe includes the members of the Euro Stoxx Large as well as the S&P 100 Index. The MSCI ESG Climate Change Metrics form the basis: https://www.msci.com/our-solutions/esg-investing/climate-solutions/climate-data-metrics.
- [54] A controversy is categorized as "very severe" according to the definition of MSCI ESG research. Companies with very severe controversies that are considered resolved are not necessarily excluded.
- [55] UN Global Compact is an initiative of the United Nations for responsible governance standards. Please find more information at https://www.unglobalcompact.org/.

Although Lupus alphas information providers, including without limitation, MSCI ESG Research LLC and its affiliates (the "ESG Parties"), obtain information from sources they consider reliable, none of the ESG Parties warrants or guarantees the originality, accuracy and/or completeness of any data herein. None of the ESG Parties makes any express or implied warranties of any kind, and the ESG Parties herby expressly disclaim all warranties of merchantability and fitness for a particular purpose, with respect to any data herein. None of the ESG Parties shall have any liability for any errors or omissions in connection with any data herein. Further, without limiting any of the foregoing, in no event shall any of the ESG Parties have any liability for any direct, indirect, special, punitive, consequential or any other damages (including lost profits) even if notified of the possibility of such damages.

The Capital Management Company may also invest for the Fund more than 35% of the Fund's assets in debt obligations, note loans and money market instruments of one or several issuers (please refer to Section "Investment Limits for Public Issuers" in the Sales Prospectus).

### Disclaimer

This document serves as promotional material and is not mandatory in accordance with the German Capital Investment Code. The fund information provided in this factsheet has been prepared for investors' general information. It is not designed to replace the investor's own market research nor any other legal, tax or financial information or advice. This factsheet does not constitute an invitation to buy or sell, or investment advice. It does not contain all information required to make important economic decisions and may differ from information and estimates provided by other sources or market participants. We accept no liability for the accuracy, completeness or topicality of this document. All statements are based on our assessment of the present legal and tax situation. All opinions reflect the current views of the portfolio manager and can be changed without prior notice.

Full details of our funds can be found in the relevant current sales prospectus and, where appropriate, Key Information Document (KID), supplemented by the latest audited annual report and/or half-year report.

The relevant sales prospectus and Key Information Document prepared in German are the sole legally-binding basis for the purchase of units in funds managed by Lupus alpha Investment GmbH. These can be obtained free of charge from Monega Kapitalanlagegesellschaft mbH, Stolkgasse 25-45, 50667 Cologne, Germany, telephone (02 21) 390 95-0, fax (02 21) 390 95-400, e-mail: info@monega.de, website: www.monega.de.

### Lupus alpha Investment GmbH

Speicherstraße 49–51 D-60327 Frankfurt am Main THE ALPHA WAY TO INVEST

